Cat. No. S1/0 Style No. 1

MARKING S1/0 IHI

1/0-14 CU9AL UL Logo

CSA Logo

■ Drill, Enlarge, or Modify Mounting Holes

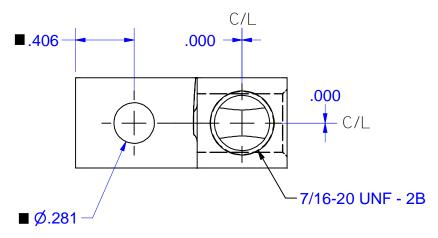
1)Increase hole(s) dia. to 13/32 bolt.

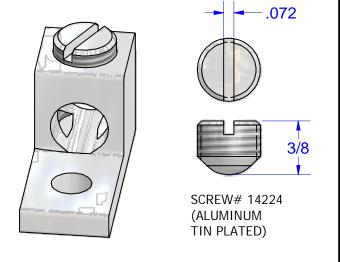
2)Move location of mounting hole(s)

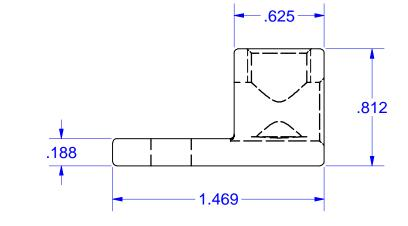
3)If buying blank lug, put custom hole(s) in.

IHI UL/CSA Installation Guide to Drill or Enlarge Mounting Holes:

https://lugsdirect.com/PDF Documents/IHI-MTG-HOLE-FIELD-MODS-UL&CSA-CERTIFICATIONS.pdf

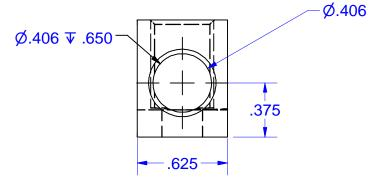






NOT FOR USE WHERE FAILURE CREATES A HAZARD TO HUMAN HEALTH OR SAFETY. ALL PRODUCTS ARE SUBJECT TO THIS FULL DISCLAIMER: http://www.ihiconnectors.com/disclaimer.html

FOR FURTHER INFORMATION ON THE PROPER USE OF THIS PRODUCT IN SPECIFIC APPLICATIONS SEE http://www.ihiconnectors.com/GuideToFlexFlexibleFineStrandedWireCableMechanicalLugsFAQ.h http://www.ihiconnectors.com/Technical-Data-Installation.htm



## FLEX WIRE 1-8 AWG

	THIS DRAWNING AND DESIGN ARE THE PROPERTY OF INTERNATIONAL HYDRAULICS, INC. CLEVELAND, OHIO, AND MAY NOT BE DUPLICATED, USED FOR THE BASIS OF DESIGN OR MANUFACTURE WITHOUT THE WRITTEN PERMISSION OF INTERNATIONAL HYDRAULICS, INC., CLEVELAND, OHIO.	INTERNATIONAL HYDRAULICS, INC.			
		TITLE:		S1/0	
	GENERAL TOLERANCES ±.015 (±0,038)	CONNECTOR			
	MATERIAL: 6061-T6 (EXT1075)	SIZE:	DRAWN BY:	DWG NO.: S1-0 (SALES)	REV:
	FINISH:TIN PLATE  EMS	DATE: 4/21/09		THIS IS A CAD DRAWING, DO NOT MANUALLY REVISE	