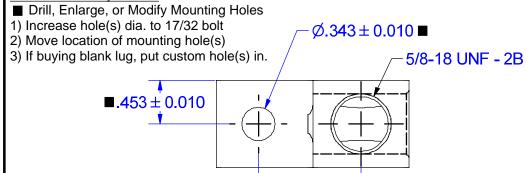
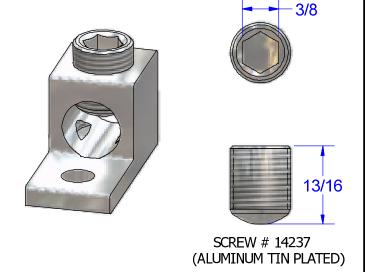
IHI UL/CSA Installation Guide to Drill or Enlarge Mounting Holes: https://lugsdirect.com/PDF%20Documents/IHI-MTG-HOLE-FIELD-MODS-UL&CSA-CERTIFICATIONS.pdf

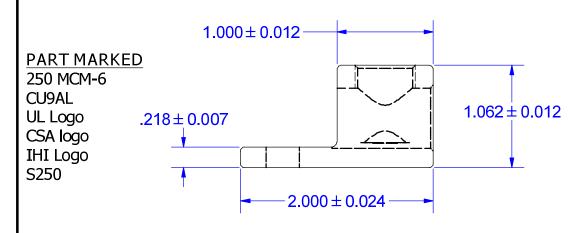
 $.500 \pm 0.010$

Cat No. S250 Style No. 2

 \blacksquare .437 \pm 0.010







.453 ± 0.010 Ø.625 .515 ± 0.015

FLEX WIRE 3/0-6 AWG

THIS DRAWING AND DESIGN ARE THE PROPERTY IHIS DRAWING AND DESIGN ARE HEL PROPERTY
OF INTERNATIONAL HORALLICS, INC.
QEVELAND, CHIO, AND MAY NOT EE DUPLICATED
USED FOR THE BASS OF DESIGN OR
MANUFACTURE WITHOUT THE WRITTEN
PERMISSION OF INTERNATIONAL HYDRALLICS,
INC., CLEVELAND, CHIC. INTERNATIONAL HYDRAULICS, INC. **S250 (SALES)** GENERAL TOLERANCES **CONNECTOR** $\pm .015 (\pm 0.038)$ REV: MATERIAL: 6061-T6 SIZE: DRAWN BY: DWG NO.: S250 (SALES) **TDS** (X1003) FINISH: TIN PLATE DATE: **IHI CONNECTORS** 2/20/09 **EMS**

NOT FOR USE WHERE FAILURE CREATES A HAZARD TO HUMAN HEALTH OR SAFETY. ALL PRODUCTS ARE SUBJECT TO THIS FULL DISCLAIMER: http://www.ihiconnectors.com/disclaimer.html

FOR FURTHER INFORMATION ON THE PROPER USE OF THIS PRODUCT IN SPECIFIC APPLICATIONS SEE http://www.ihiconnectors.com/GuideToFlexFlexibleFineStrandedWireCableMechanicalLugsFAQ.html http://www.ihiconnectors.com/Technical-Data-Installation.htm